Model SY8022

Standard Coverage, Quick Response <u>ireProtection</u> Pendent And Recessed Pendent Sprinkler, K-Factor 5.6 (80 metric)

Description:

Sentry Sprinklers Model **SY8022** is an Automatic and or Open Quick Response, Pendent and Recessed Pendent Sprinkler head that utilizes a frangible thermo-sensitive glass bulb to operate the sprinkler. The sprinkler is available in various finishes and temperatures.

Sprinkler Model **SY8022** is listed and approved for standard coverage for Light and Ordinary hazards. Model **SY8022** is a 5.6 K-factor (80 metric) Sprinkler that is intended for use in fire sprinkler systems designed in accordance with the standard installation rules recognized by the applicable listings or approved agency. The Pendent Sprinkler produces a hemispherical water distribution pattern below the deflector.



Model SY8022

Technical Data:

Minimum Operating Pressure:	7 PSI (0.5 bar)		
Maximum Working Pressure:	175 PSI (12 bar)		
Factory Test:	100% @ 500 PSI (34.5 bar) Hydrostatically		
Nominal K-Factor:	5.6 (80 metric)		
Thread Size:	1/2" NPT		
Bulb Size:	3 mm		

Operation:

Upon fire initiation within a protected hazard, the temperature inside the hazard rises causing the liquid inside the Thermo-Sensitive bulb to expand. The liquid expansion causes the glass bulb to break, releasing the bulb seat assembly. The water discharges through the sprinkler orifice striking the deflector, producing a uniform distribution pattern within the hazard area.

Coverage:

For coverage area and placement of the sprinkler refer to NFPA 13 standard.

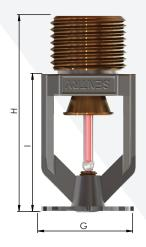
Guarantee:

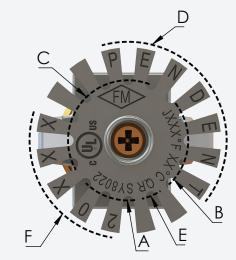
Sentry Sprinklers shall replace any of its products if found to be defective in materials or workmanship for a period of one year from order date. The guarantee does not cover wear and tear or improper installation.

Model SY8022

Standard Coverage, Quick ResponseFireProtectionPendent And Recessed Pendent Sprinkler, K-Factor 5.6 (80 metric)

Marking and Dimension:

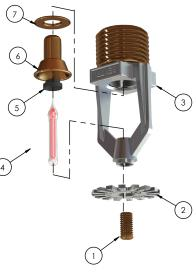




ITEM	DESCRIPTION	IDENTIFICATION	
А	Sprinkler Identification Number (SIN)	SY8022	
В	Sprinkler Temperature (XXX ° F / XXX ° C)	AS MARKED	
С	Approvals	AS MARKED	
D	Sprinkler Type	Pendent Standard Spray	
E	Sprinkler Response	Quick Response	
F	Manufacturing Year	AS MARKED	
G	Deflector Diameter	1 1/16 " (26.2mm)	
Н	Sprinkler Frame Length	2 3/16" (55.36mm)	
	Sprinkler Height	1 1/2" (38.75mm)	

Sprinkler Component:

ITEM	DESCRIPTION	MATERIAL	7
1	Screw	Brass	6
2	Deflector	Brass	\sim
3	Sprinkler Frame	Brass	(5)
4	Bulb	3 MM Glass With Glycerin Solution	4
5	Bulb Seat	Teflon	
6	Plug	Bronze	
7	Plug Seal	Teflon Tape	



Model SY8022

Standard Coverage, Quick Response Pendent And Recessed Pendent Sprinkler, K-Factor 5.6 (80 metric)

Installation:

All sprinkler heads must be inspected prior to installation. If a sprinkler is damaged, the bulb is cracked, the bulb has loss of liquid and or lost its protective strap, do not install the sprinkler and contact Sentry Sprinklers for replacement. With the sprinkler held in the horizontal orientation, a small air bubble should be present inside the glass bulb.

Use Sentry Sprinklers recommended wrench to install the sprinkler. Slide the sprinkler wrench around the sprinkler frame arms and press the wrench down to engage sprinkler wrench flats. Rotate the wrench clockwise to tighten the sprinkler head. The frame arms must be parallel to the pipe. Never tighten the sprinkler from sprinkler arms. Any torque applied to the frame arms will dislodge the bulb seating assembly causing the sprinkler to leak.

Do not remove the sprinkler strap until the sprinkler system is under commissioning for operation.

For additional details, refer to NFPA and UL for installation guidelines.

Care and Maintenance:

The owner is responsible for maintaining their fire protection system and devices in proper operating condition. Refer to NFPA 25 for inspection, testing and maintenance requirements.

It is recommended that an automatic sprinkler system be inspected quarterly by qualified inspection personnel.

Sprinklers must not be painted, coated or otherwise altered after leaving the factory.

Sprinklers that have been exposed to corrosive products of combustion, but have not operated, should be replaced.

Note:

Absence of an escutcheon, which is used to cover a clearance hole, may delay sprinkler operation time in a fire situation.

Pendent Sprinklers							
SIN + TEMPERATURE + FINISH CODE							
Part	SY8022135*	SY8022155*	SY8022175*	SY8022200*			
K-factor	5.6 (80 Metric)	5.6 (80 Metric)	5.6 (80 Metric)	5.6 (80 Metric)			
Orientation	Pendent	Pendent	Pendent	Pendent			
Response	Quick	Quick	Quick	Quick			
Temperature	135°F (57°C)	155°F (68°C)	175° F (79° C)	200° F (93° C)			
Bulb Color	Orange	Red	Yellow	Green			
Temp. Classification	Ordinary	Ordinary	Intermediate	Intermediate			
Hazard Type	Light/Ordinary	Light/Ordinary	Light/Ordinary	Light/Ordinary			
Approval	UL/FM	UL/FM	UL/FM	UL/FM			
Threads	1/2" NPT	1/2" NPT	1/2" NPT	1/2" NPT			
* Finish Code: 1 For Brass, 2 For Chrome							

Sentry Sprinklers®

Model SY8022

Fire Protection

Standard Coverage, Quick Response Pendent And Recessed Pendent Sprinkler, K-Factor 5.6 (80 metric)

Page 4/4